

# PSC-SR56N

## 2-Color Pyrometer Series For Industrial and R&D Applications



Representantes / Distribuidores Exclusivos

Buenos Aires, Argentina Tel.: (54 - 11) 5352-2500 Email: info@dastecsrl.com.ar Web: www.dastecsrl.com.ar



Two-Color or Ratio Pyrometers measure temperatures from the ratio of radiation signals of two adjacent wavelengths as opposed to measuring the absolute intensity within one wavelength, as with one-color pyrometers. The advantages and benefits of using two-color sensors are the following:

- ⇒ Automatic compensation for viewing through dirty windows, dust and partial smoke between sensor and target.
- ⇒ Compensation for changes in target emissivity i.e. gray bodies targets with the same emissivity on both wavelengths.
- → Measures smaller target than sensor's field of view (FOV/Spot Size) i.e. measures weighted peak temperature within FOV
- Unaffected by moving targets within FOV.

#### **APPLICATIONS**

- Steel and Metals
- Vacuum Furnace
- Semiconductor
- Induction Heating
- Kilns
- Welding
- Ceramics/Composites
- Sintering/Graphite
- Nuclear
- R&D

#### **FEATURES**

- Temperature Display and Parameter Controls on IR Sensor Rear Panel
- Thru-lens, Laser or Integrated Color Video Camera Sighting
- Temperature Ranges Spanning from 500° to 3000°C
- 4-20mA and RS-485 Interface
- Choice of Fixed Focus Optics
- Fast Response Time from 5ms, Adjustable up to 100 seconds
- Emissivity Independent Measurement
- Compact, Robust Stainless Steel Housing
- RS-485 Modbus Interface Integration into Existing Data Acquisition Systems
- Rugged Hardware Designed for Harsh Industrial Continuous Operations

## Typical Applications









Process Sensors 2-Color Non-Contact Infrared Thermometers have universal applications and can also be switched and operated in a 1-Color or single wavelength mode. In 1-Color mode, operators have the choice of deriving the analog output signal from the shorter or longer wavelength or both. Using digital communication, these temperature measurement results can be recorded and compared to quickly determine whether the target is a gray body radiator.

The PSC-SR56N 2-Color pyrometers are available with five versatile temperature ranges and a choice of four fixed focus optics types. Special custom optics are available at additional cost.

**Table 1: Temperature Range and Spectral Response** 

Models	PSC-SR56NT PSC-SR56NL PSC-SR56NV PSC-SR56NEV
Spectral Response	0.7µm to 1.1µm
	500° to 1200°C 932° to 2192°F
	600° to 1400°C 1112° to 2552°F
Temperature Ranges	700° to 1800°C 1292° to 3272°F
	800° to 2500°C 1472° to 4532°F
	900° to 3000°C 1652° to 5432°F



PSC-SR56NT



PSC-SR56NL



PSC-SR56NEV



PSC-SR56NV

**Table 2: Fixed Focus Optics** 

Temperature	Ontico	Distance/Spot Size				
Range	Optics Aperture	Focused at 9.84" (250 mm)	Focused at 25.59" (650 mm)	Focused at 78.74" (2000 mm)	Focused at 157.48" (4000 mm)	
500° to 1200°C	0.32 inch	0.196 in.	0.51 in.	1.57 in.	3.14 in.	
932° to 2192°F	(8.0 mm)	(5.0 mm)	(13.0 mm)	(40.0 mm)	(80.0 mm)	
600° to 1400°C	0.24 inch	0.098 in.	0.25 in.	0.78 in.	1.57 in.	
1112° to 2552°F	(6.0 mm)	(2.5 mm)	(6.5 mm)	(20.0 mm)	(40.0 mm)	
700° to 1800°C	0.24 inch	0.051 in.	0.13 in.	0.39 in.	0.78 in.	
1292° to 3272°F	(6.0 mm)	(1.3 mm)	(3.5 mm)	(10.0 mm)	(20.0 mm)	
800° to 2500°C	0.24 inch	0.051 in.	0.13 in.	0.39 in	0.78 in.	
1472° to 4532°F	(6.0 mm)	(1.3 mm)	(3.5 mm)	(10.0 mm).	(20.0 mm)	
900° to 3000°C	0.24 inch	0.051 in.	0.13 in.	0.39 in.	0.78 in.	
1652° to 5432°F	(6.0 mm)	(1.3 mm)	(3.5 mm)	(10.0 mm)	(20.0 mm)	

#### MODEL SELECTION GUIDE

#### **PSC-SR56N Series**

Build the model number by selecting instrument specifications required from each column.

1	. Select Model Number:	2. Select Temperature Range in °C:	3. Select Fixed Focus Optics in mm:	4. Select Accessories Codes:
2	PSC-SR56NT Thru-lens	<b>0500° to 1200°C</b> 932° to 2192°F	250	Choose 1 of 2 Jacket Codes:
W	DOO ODESNII	0600° to 1400°C 1112° to 2552°F	650	JW = Protective Cooling Jacket With integrated Air Purge
PSC-SR56NL Laser	0700° to 1800°C 1292° to 3272°F	2000	00 = No Protective Jacket	
		0800° to 2500°C		Choose 1 of 2 Air Purge Codes:
	PSC-SR56NV Video	1472° to 4532°F	4000	AP = Air Purge Assembly (connects to IR Sensor)
	PSC-SR56NEV Electronic Viewfinder	0900° to 3000°C 1652° to 5432°F		00 = No Air Purge Assembly

**Example:** Model PSC-SR56NL-0700-1800-650-JW-00 includes laser sighting, temperature range of 700 to 1800°C, 650mm fixed focus optics and Protective Cooling Jacket with integrated Air Purge. (Refer to Accessories page.).

#### PSCSpot Software for PSC-SR56N Series

PSCSpot software is used for manual set-up and adjustment of pyrometer parameters that include ratio correction, emissivity, sub-temperature range, data storage settings and response time to the application. The no-cost PSCSpot software is included with the purchase of an optional RS485 to USB adapter and connection cable. The PSCSpot software facilitates recording, and creation and retention of graphic or table files.

The PSC-SR56N Series is equipped with 4 to 20mA analog output and RS-485 interface, so that files can be utilized and evaluated for quality assurance purposes. The PSCSpot software allows data recording in real-time via a PC with minimum computer requirements of 500MHz clock frequency and any Windows® operating system.

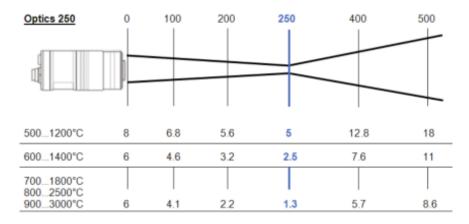


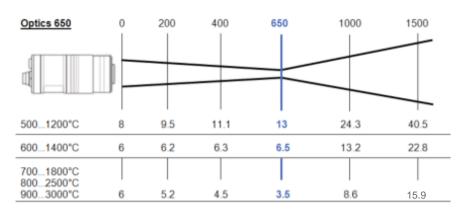
Web: www.dastecsrl.com.ar

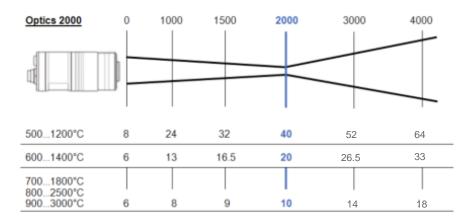
### **FOV DIAGRAMS**

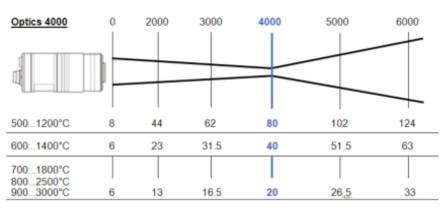
### **PSC-SR56N Series**

(All measurements in mm)







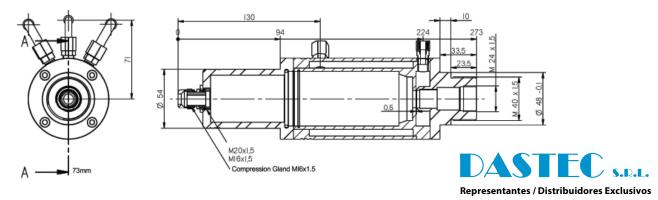


#### ACCESSORIES PSC-SR56N Series

The circumstances under which Process Sensors pyrometers are used are many and varied. In order to accommodate these differences and to ensure reliable, trouble-free operation, we have designed a large comprehensive family of accessories. Some are purely protective, while others simplify a measurement that would be difficult or impossible otherwise. Pictured below is a sampling.



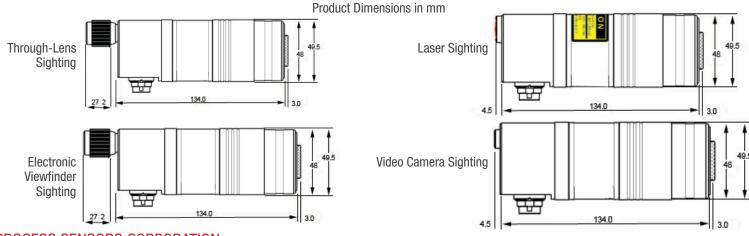
#### Cooling Jacket with integrated Air Purge Dimensions (in mm)



Buenos Aires, Argentina Tel.: (54 - 11) 5352-2500 Email: info@dastecsrl.com.ar Web: www.dastecsrl.com.ar

#### SPECIFICATIONS PSC-SR56N Series

				I	I			
Temperature Range	500° to 1200°C	600° to 1400°C	700° to 1800°C	800° to 2500°C	900° to 3000°C			
	932° to 2192°F	1112° to 2552°F	1292° to 3272°F	1472° to 4532°F	1652° to 5432°F			
Sub Temperature Range	Adjustable Within Overall Temperature Range, Minimum Span 50°C (122°F)							
Field of View Ratio	50:1	100:1	200:1	200:1	200:1			
Accuracy	0.5% of Measured Value in °C							
Reproducibility	0.1% of Measured Value in °C							
Aiming	PSC-SR56NT: Through Lens Sighting PSC-SR56NL: Laser Aiming Light, 630680 nm, Class II, <1 mW PSC-SR56NV: Video Camera, Composite Video Signal NTSC (M), 60Hz or PAL (B), 50Hz PSC-SR56NEV: Electronic Viewfinder							
Choice of Optics Types	250mm, 650mm, 2000mm, 4000mm							
Spectral Range	0.7μm to 1.1μm							
Ratio Correction K	0.800 to 1.200							
Emissivity ε	0.050 to 1.000							
Response Time (t95)	5 ms (min.) Adjustable up to 100 seconds							
NETD	0.1K							
Transmissivity	50% to 100%							
Output	0/4 mA to 20 mA, Linear, Max. Load 500 Ω (Galvanically Isolated)							
Interface	RS-485 (Galvanically Isolated), Half Duplex, Max. 115 kBd, Modbus RTU							
Switching Output/Threshold	1 Opto Relay, R <sub>Load</sub> Min. 48Ω (Galvanically Isolated) Adjustable Within Temperature Range							
Parameters	Adjustable via Interface and Software, or at Device: Ratio Correction, Emissivity, Transmissivity, Response Time, Data Storage Settings, Sub Range of Measurement Output, Switching Thresholds of Switching Output							
Power Supply	24 V DC ± 25%, Residual Ripple 500 mV							
Power Consumption	Max. 1.5W (Without Load at Switching Output)							
Operating Temperature	0° to 70°C (32° to 158°F)							
Storage Temperature	-20° to 70°C (-4° to 158°F)							
Weight	1 lb. 10.45 oz (750 grams)							
Housing	Stainless Steel Cylindrical Housing w/Plug Connector 140mm w/o through lens sighting or electrical viewfinder							
Safety Class	IP65 According to DIN EN 60529 and DIN 40050							
Test Regulation	EN 55 011: 1998, Limit Class A							
CE Symbol	According to EU Regulations							
Standard Equipment	PSC-SR56N, Operation Manual, Inspection Sheet, PSCSpot Software, without connection cable (must be ordered separately)							



#### PROCESS SENSORS CORPORATION

IR Temperature Sales Office: 787 Susquehanna Avenue, Franklin Lakes, NJ USA •Tel: 201-485-8773, 8772 • Fax: 201-485-8770 Corporate Headquarters:113 Cedar Street, Milford, MA USA • Tel: 508-473-9901 • Fax: 508-473-0715 Global Offices-Sales and Support: United Kingdom, Poland, Malaysia